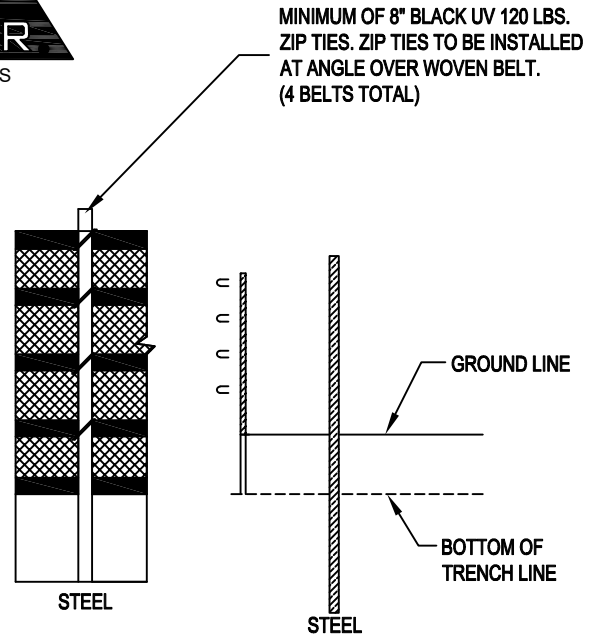
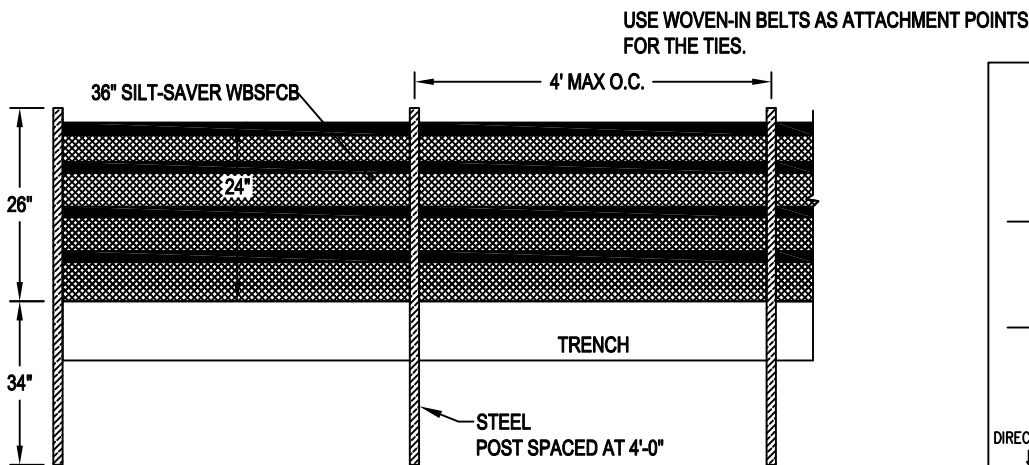


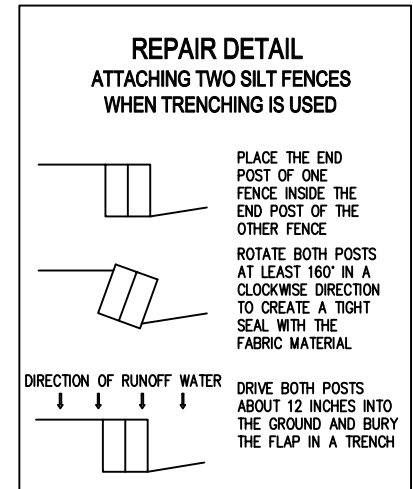
SIDE VIEW



USE 60" PAINTED PLEATED STEEL POST (1.25 LB/FT)
WITH ANCHOR PLATES + ORANGE PROTECTOR CAPS
USE WOVEN-IN BELTS AS ATTACHMENT POINTS
FOR THE TIES.



FRONT ELEVATION



PLAN VIEW

WOVEN BELTED SILT FENCE (WBSF)
2 STAGE COMBO (2CB)
WBSF2CB

TENNESSEE CONSTRUCTION DRAWING FOR EC-STR-3C

FRAME MATERIAL: STEEL

FILTER FABRIC MATERIAL: REFER TO SPEC

SCALE: NOT TO SCALE

LAST UPDATED: 09-22-2021